

New Visual IDENTITY

Baires Dev's Logo

Consists of a symbol and a wordmark.
It symbolizes partnership and collaboration;
think of it as two partners working together
to move forward. Its components, including
the lock-up logotype and wordmark, are
inseparable - they always appear together.



Color palette

Usage percentages

#FFFFFF R 255 | G 255 | B 255

#E7E7E7 R 231 | G 231 | B 231 **#CBCBCB** R 203 | G 203 | B 203 **#A1A1A1** R 161 | G 161 | B 161 #F66135

R 246 | G 97 | B 53

R 26 R 22 G 115 G 168 B 232 B 122

#1A73E8

#16A87A #FFAC00 R 255 G 172 ВО

#91BCF4 R 145 G 188 B 244

#8FD5BF R 143 G 213 B 191

#FFD785 R 255 G 215 B 133

#FBB39E R 251 | G 179 | B 158

Color palette

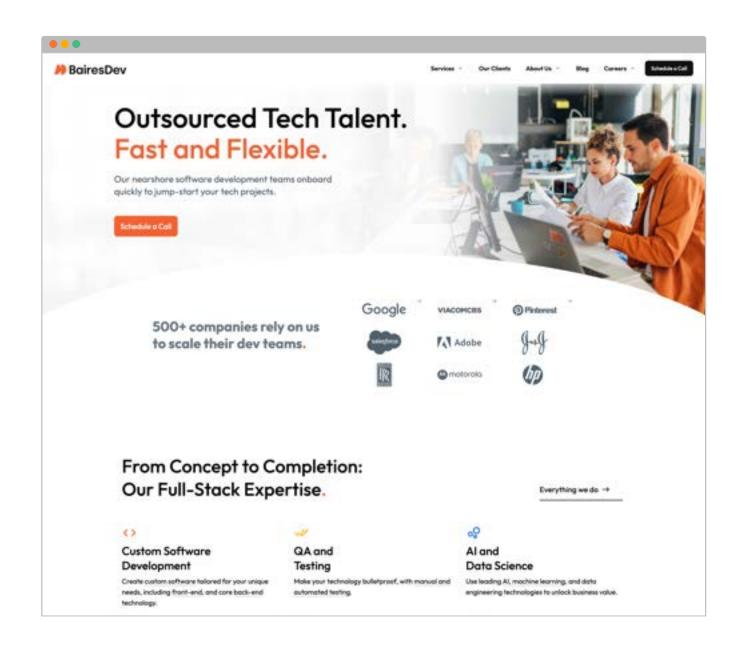
Specific uses

CORPORATE



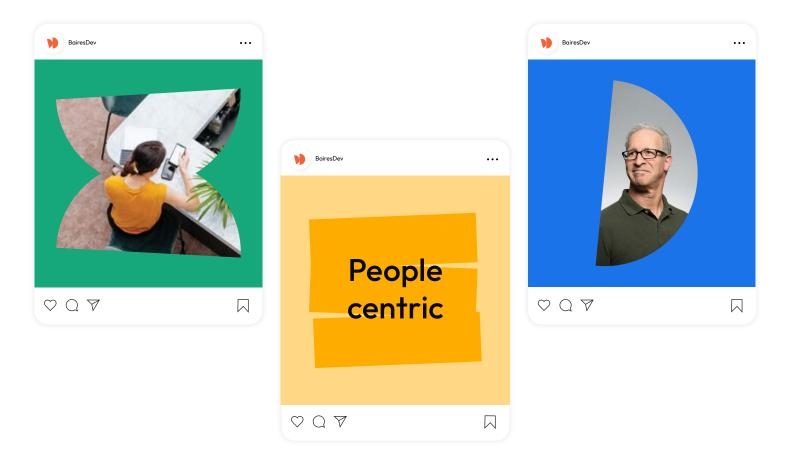






EXPRESSIVE







Our geometric shape

The main elements of the graphic system is formed by adding two or three of the shapes shown on this page.

They represent association through change, where the movement of one element affects the other. They are dynamic and can be used as containers or backgrounds. Each new geometric shape can contain design elements such as text, iconography, photography, etc.



Geometric figures + Color + Images



Complex graphic element

Images inside shapes can slip a bit out if theres a meaning to it:



Complex images should go inside the shape:



Cutout image can be used when shapes act as background:



Image within the geometric shape:



Typography

Outfit Outfit medium Headline


Hierarchy

Outfit light _____ Subhead/display

Outfit bold ______ Body head or subhead

Outfit regular _____ Body


Outfit regular ______ Legal and disclosures, charts




We are expert partners











We build strong teams







ANY QUESTIONS? CONTACT US OR YOUR PEOPLEX PARTNER

talent.development@bairesdev.com

BairesDev® Propietary and Confidential.



Talent Development

People Experience





Happy International Client's Day!

Working with people like you is the best part of what we do. Thank you for choosing us, we look forward to keep growing together. Best wishes from all of us at BairesDev.





BairesDev

Headshot Guidelines

Please consider the following recommendations to **take a good photo** representing you as a professional.

SET-UP

- Find a white wall or a clear
 neutral space as a background.
- Make sure it has a **soft natural light** source.
- Get someone else to **take the**
- You can use your camera's times if there's no one around.
- Place your phone at **eye level**.
- Don't crop parts of your face.
- Be careful with **filters and**touch-ups

DRESS CODE

- Use colors that play nicely with the background, like black, gray, or white.
 You can also pick some of our brand colors using their light or soft version: orange, blue, yellow, or green.
- **Avoid big prints**, patterns, or brightly colored clothes.
- You can wear a t-shirt, shirt or blouse. Yes, it's about looking good and comfortable.
- Avoid deep necklines and distracting elements such as sunglasses, intense makeup, bi earrings, necklaces, or hats.

MINDSET

- Choose a **proper expression** and keep your
 natural smile
- Look **friendly** and approachable.
- Keep a **good posture** and relax your shoulders.
- Look directly at the camera and not the screen.
- Onn't forget to **smile with your eyes** as well.



SOME GREAT REFERENCES FOR YOU

















